

# **Performing Arts Virtual Learning**

# 6-8/Acting & Debate Playbill Unit May 21, 2020



6 - 8/Acting & Debate Lesson: May 21th, 2020

**Objective/Learning Target:** 

6.3.E - Reflect upon and critique performances and presentations (TH:Re6.1.6.a)



#### Review

Today you will complete your final test

It is NOT for a grade

Just as a good review for what you have learned over the last year.





# **Question #1**

Define pantomime.

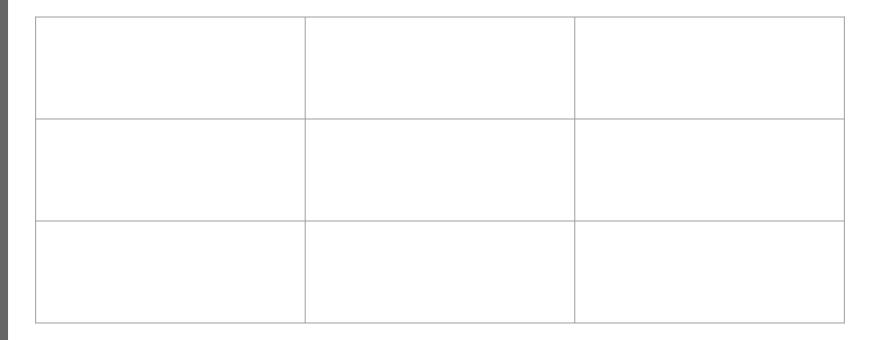
\*\*No peeking. The answer is on slide #10



## **Question #2**

#### Label the 9 stage positions

Answer is on slide #10



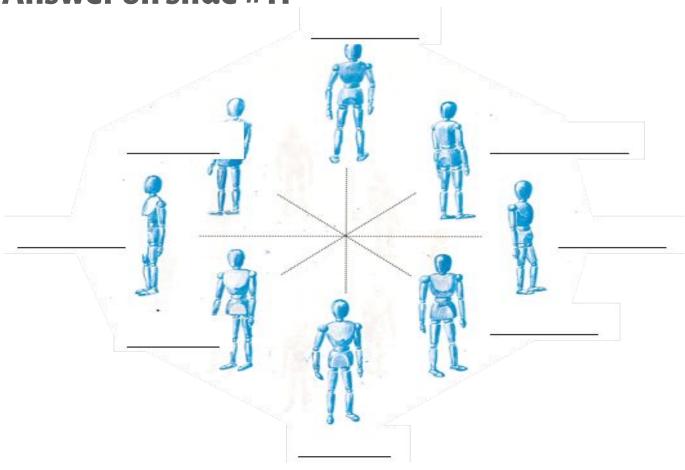




# **Question #3**

### **Label the 8 Body Positions**

#### **Answer on slide #11**





## Question #4 & #5

4. Your mother tells you to clean your room. Give me an example of how you would express your feelings verbally.

5. Your father tells you to mow the lawn. Give me an example of how you would express your feelings nonverbally.

Answers on slide # 12



## **Question #6 - Answer on slide 13**

Use the following fact to write a debate paragraph

Over 2,000 teens die every year behind the wheel - Procon.org

Question #7 - Answer on slide 14

If you agree with the debate resolution,
are you the negative or affirmative team?



#### Let's See How You Did





**Question #1** 

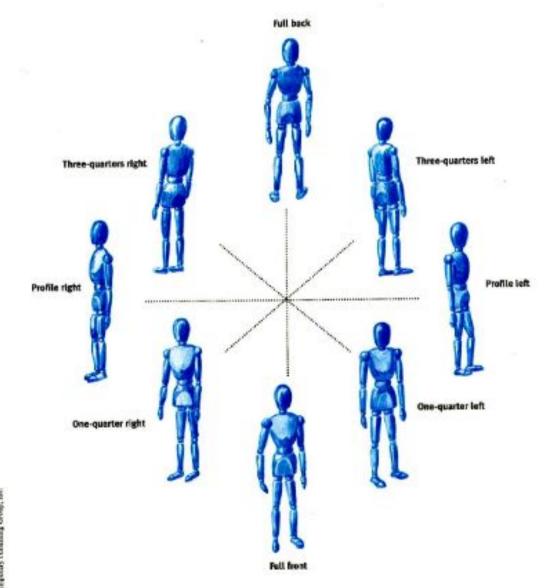
A pantomime is acting without words

Question #2

Upstage	Upstage	Upstage
Right	Center	Left
Stage	Stage	Stage
Right	Center	Left
Downstage	Downstage	Downstage
Right	Center	Left



#### **Question #3**



Street, Salabide Phones In



#### Question #4

To share your feelings verbally you need to say something outloud describing your feelings.

Example: I would tell my mom that I hate cleaning my room and I would rather watch tv

#### **Question #5**

To share your feelings nonverbally you would use your body to convey your feelings.

Example: Frown, roll eyes, cross arms



#### **Question #6**

Step 1: Give the resource - According to Pro-Con.org

Step 2: Write the fact word for word. Then put quotation marks around the fact.

Step 3: Write 3 to 5 sentences using your own words (voice) to explain why this fact backs up your side of the debate topic.



**Question #7** 

If you agree with the debate resolution you are the Affirmative Team

If you disagree with the debate resolution you are the Negative Team